#### Welcome to Kerris Class...

Is there something you would like me to know? Is there an aspect of your learning that you find trickier? Are you having any problems with friendships? Is there something that you'd like me to know about at home?

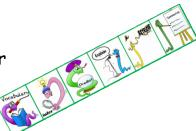
In this pack is a 'I wish my teacher knew' paper; you can use this to write a note to me if you need to - don't be afraid to be honest with me about how you are feeling; I'm here to help!





Would you like to know a little more about your teacher? There is also an information sheet about your teacher in your pack so you can find out a little more about them too!

We will be using VIPERS to help with reading this year. There is a bookmark for you to finish so you can keep it n your reading book in school!



There's also a bookmark for you to keep at home for ideas when you are reading with your parents. It has ideas of questions they can ask you and things to talk about as you are reading.

#### All About Mrs Knowles



Questions to ask your child when reading - Key Stage 2

# Before reading the book:

- What do you think this story will be about?
  - What might happen in the story?
- What genre will this story be? E.g. fantasy, comedy, horror.
- What do we call the writing on the back of the book?
  (Blurb) or What does the blurb tell us?

# During the reading of the book:

- What has happened so far?
   Is it what you expected to happen?
  - . What might happen next?
- How do you think the story might end?
  - Who is your favourite character? Why?
- Who is the character you like least? Why?
  - Find 2 sentences, which describe the setting.
     Te the not fast on clow
- Is the plot fast or slow moving? Find some evidence in the text, which supports your view.

Questions to ask your child when reading - Key Stage 2

## At the end of the book:

- Which part of the story is your favourite / least
- favourite? Why? Would you change any part of
  - the story? How?
- Would you change any of the characters? How?
- Which part of the story was the funniest, scariest,
- saddest, and happiest? Find some evidence in the text to support your opinion.
- Would you like to read another book by this author?
  - Why? Does your opinion of this character change during the
    - story? How? Why? • If you met one of the
- characters from the story, what would you say to him /
- her? Find 2 things the author wrote about this character

that made him / her likeable





Questions to ask your child when reading - Key Stage 2

#### Before reading the book:

- What do you think this story will be about?
- What might happen in the story?
- What genre will this story be? E.g. fantasy, comedy, horror.
- What do we call the writing on the back of the book?
   (Blurb) or What does the

# During the reading of the

book:

blurb tell us?

- What has happened so far?
   Is it what you expected to
- happen? • What might happen next?
- How do you think the story might end?
- Who is your favourite
- character? Why?Who is the character you like
  - least? Why? • Find 2 sentences, which
    - describe the setting.
- Is the plot fast or slow moving? Find some evidence in the text, which supports your view.

Questions to ask your child when reading – Key Stage 2


#### At the end of the book:

- Which part of the story is your favourite / least favourite? Why?
- Would you change any part of the story? How?
  - Would you change any of the
- characters? How? Which part of the story was
- the funniest, scariest, saddest, and happiest? Find some evidence in the text to support your opinion.
  - Would you like to read another book by this author? Why?
- Does your opinion of this character change during the story? How? Why?
  - If you met one of the characters from the story, what would you say to him / her?
- Find 2 things the author wrote about this character that made him / her likeable or unlikeable?



Sometimes school is tough, and days are long. It would make it a whole lot easier if my teacher understood what was going on.

#### I wish my teacher knew...



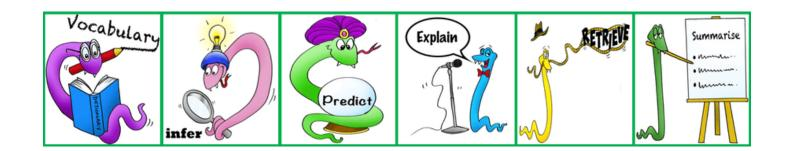
By the end of LKS2 you will need to know all of your timestables up to  $12 \times 12$ .

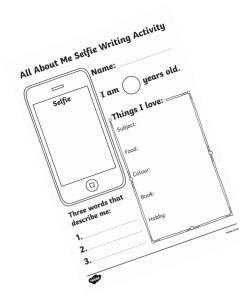
There is a handy tool in this pack to help you to practise!



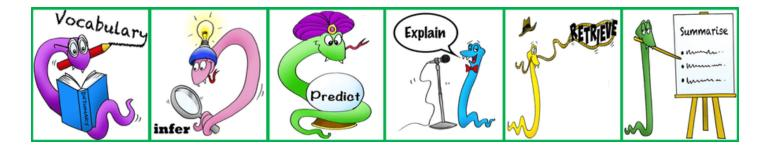
I'd also like to know a lot more about you. Can you complete the all about me sheet so I can get to know you too?


1 x	2 x	3 x	4 x
$1 \times 1 = 1$	$2 \times 1 = 2$	$3 \times 1 = 3$ $3 \times 2 = 6$	$4 \times 1 = 4$ $4 \times 2 = 8$
$1 \times 2 = 2$ $1 \times 3 = 3$	$2 \times 2 = 4$ $2 \times 3 = 6$	$3 \times 2 = 6$ $3 \times 3 = 9$	$4 \times 2 = 8$ $4 \times 3 = 12$
$1 \times 4 = 4$	$2 \times 4 = 8$	$3 \times 4 = 12$	$4 \times 4 = 16$
$1 \times 5 = 5$	$2 \times 5 = 10$	$3 \times 5 = 15$	$4 \times 5 = 20$
$1 \times 6 = 6$ $1 \times 7 = 7$	$2 \times 6 = 12$ $2 \times 7 = 14$	$3 \times 6 = 18$ $3 \times 7 = 21$	$4 \times 6 = 24$ $4 \times 7 = 28$
$1 \times 8 = 8$	$2 \times 8 = 16$	$3 \times 8 = 24$	4 x 8 = 32
$1 \times 9 = 9$	$2 \times 9 = 18$	$3 \times 9 = 27$	$4 \times 9 = 36$
$1 \times 10 = 10$ $1 \times 11 = 11$	$2 \times 10 = 20$ $2 \times 11 = 22$	$3 \times 10 = 30$ $3 \times 11 = 33$	$4 \times 10 = 40 \\ 4 \times 11 = 44$
$1 \times 11 = 11$ $1 \times 12 = 12$	$2 \times 11 = 22$ $2 \times 12 = 24$	$3 \times 12 = 36$	$4 \times 12 = 48$
www.class-templates.com	www.class-templates.com	www.class-templates.com	www.class-templates.com
5 x	6 x	7 x	8 x
$5 \times 1 = 5$	6 x 1 = 6	$7 \times 1 = 7$	8 x 1 = 8
$5 \times 2 = 10$	6 x 2 = 12	$7 \times 2 = 14$	8 x 2 = 16
$5 \times 3 = 15$	$6 \times 3 = 18$	$7 \times 3 = 21$	$8 \times 3 = 24$
$5 \times 4 = 20$ $5 \times 5 = 25$	$6 \times 4 = 24$ $6 \times 5 = 30$	$7 \times 4 = 28$ $7 \times 5 = 35$	$8 \times 4 = 32$ $8 \times 5 = 40$
$5 \times 6 = 30$	6 x 6 = 36	$7 \times 6 = 42$	$8 \times 6 = 48$
5 x 7 = 35	6 x 7 = 42	$7 \times 7 = 49$	8 x 7 = 56
$5 \times 8 = 40$	$6 \times 8 = 48$	$7 \times 8 = 56$	$8 \times 8 = 64$
$5 \times 9 = 45$ $5 \times 10 = 50$	$6 \times 9 = 54$ $6 \times 10 = 60$	$7 \times 9 = 63$ $7 \times 10 = 70$	$8 \times 9 = 72$ $8 \times 10 = 80$
$5 \times 11 = 55$	$6 \times 11 = 66$	$7 \times 11 = 77$	$8 \times 11 = 88$
$5 \times 12 = 60$	$6 \times 12 = 72$	$7 \times 12 = 84$	8 x 12 = 96
www.class-templates.com	www.class-templates.com	www.class-templates.com	www.class-templates.com
9 x	10 x	11 x	12 x
$9 \times 1 = 9$	$10 \times 1 = 10$	$11 \times 1 = 11$	$12 \times 1 = 12$
$9 \times 2 = 18$	$10 \times 2 = 20$	$11 \times 2 = 22$	$12 \times 2 = 24$
$9 \times 3 = 27$ $9 \times 4 = 36$	$ \begin{array}{rrrrrrrrrrrrrrrrrrrrrrrrrrrrrrrrrrrr$	$11 \times 3 = 33$ $11 \times 4 = 44$	$12 \times 3 = 36$
$9 \times 5 = 45$	$10 \times 5 = 50$	$11 \times 5 = 55$	$12 \times 4 = 48$ $12 \times 5 = 60$
$9 \times 6 = 54$	$10 \times 6 = 60$	$11 \times 6 = 66$	$12 \times 6 = 72$
$9 \times 7 = 63$	$10 \times 7 = 70$	$11 \times 7 = 77$	$12 \times 7 = 84$
$9 \times 8 = 72$ $9 \times 9 = 81$	$ \begin{array}{rrrrrrrrrrrrrrrrrrrrrrrrrrrrrrrrrrrr$	11 x 8 = 88 11 x 9 = 99	$12 \times 8 = 96$
$9 \times 10 = 90$	$10 \times 9 = 90$ $10 \times 10 = 100$	$11 \times 9 = 99$ $11 \times 10 = 110$	$12 \times 9 = 108$ $12 \times 10 = 120$
$9 \times 11 = 99$	$10 \times 11 = 110$	$11 \times 11 = 121$	$12 \times 10 = 120$ $12 \times 11 = 132$
$9 \times 12 = 108$	$10 \times 12 = 120$	$11 \times 12 = 132$	$12 \times 12 = 144$
www.class-templates.com	www.class-templates.com	www.class-templates.com	www.class-templates.com

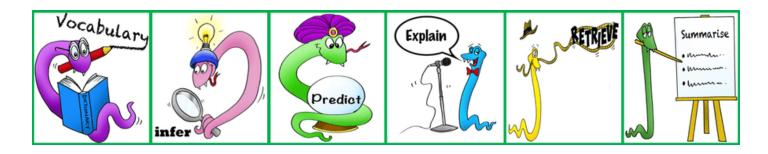


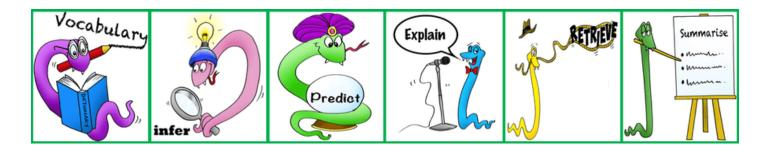


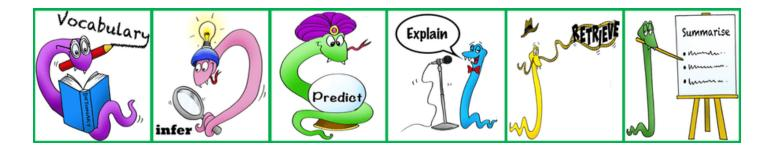
Summarise Summarise the main ideas from more than one paragraph.	Example questions
Retrieve and record information and identify key details from fiction and non-fiction.	Example questions • How would you describe this story/text? What genre is it? How do you know? • How often? • Who had? Who is? Who did? • What happened to? • What doesdo? • What can you learn from from this section? • The story is told from whose perspective?
Explain how content is related and contributed to the meaning as a whole. Explain how meaning is enhanced through choice of language. Explain how meaning is enhanced through choice of language. Explain how information contributes to the overall experience	<ul> <li>Example questions</li> <li>Why is the text arranged in this way?</li> <li>What structures has the author used?</li> <li>What is the purpose of this text feature?</li> <li>The mood of the character changes throughout the text.</li> <li>Find and copy the phrases which show this.</li> <li>What is the author's point of view?</li> <li>What affect does have on the audience?</li> <li>How does the author engage the reader here?</li> <li>Which section was the most interesting/exciting part?</li> <li>How are these sections inved?</li> </ul>
Predict what Will happen based from the details given or implied.	<ul> <li>Example questions</li> <li>From the cover what do you think this text is going to be about?</li> <li>What is happening now?</li> <li>What happened before this? What will happen after?</li> <li>What does this paragraph suggest will happen next?</li> <li>What makes you think this?</li> <li>Do you think will happen?</li> <li>Do you think will happen?</li> <li>Do you think will happen?</li> <li>Yes, no or maybe? Explain your answer using evidence from the text.</li> </ul>
Infer Make and justify inferences using evidence from the text.	<ul> <li>Example questions</li> <li>Find and copy a group of words which show that</li> <li>How do these words make the reader feel? How does this paragraph suggest this?</li> <li>How do the descriptions of do you get from these paragraphs?</li> <li>What impression of do you get from these paragraphs?</li> <li>What was thinking when</li> <li>Who is telling the story?</li> </ul>
Vocabulary Find and explain the meaning of words in context.	<ul> <li>Example questions</li> <li>What do the words and suggest about the character, setting and mood?</li> <li>Which word tells you that?</li> <li>Which keyword tells you about the character/setting/mood?</li> <li>Find one word in the text which means</li> <li>Find and highlight the word that is closest in meaning to</li> <li>Find a word or phrase which shows/suggests that</li> </ul>

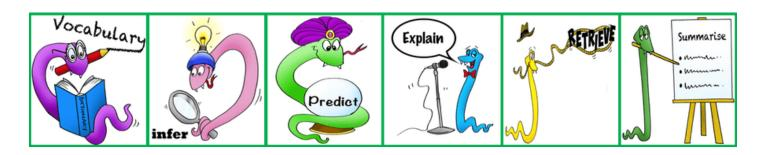












#### All About Me Selfie Writing Activity

