# Guio arent

#### How can I use this with my children?

Look at the clocks shown in this activity with your child. Discuss that the long hand of the clock shows the minutes and the short hand shows the hour. What time does each clock show?

#### How does this help my children's learning?

Your child will start to practise telling the time on an analogue clock, reading half past, quarter to and quarter past the hour from year 2 (ages 6 to 7). Use this sheet to reinforce that knowledge.

#### Ideas for further learning:


Look out for analogue clocks when you are out and about in the local area, for example on church buildings or in shops. Can your child tell you the time? How many minutes past or to the hour is it?








#### Telling the Time: O'Clock, Half Past, Quarter Past and Quarter To


Look at the analogue clocks below. What time does each clock show? Write the times on the lines below the clocks.




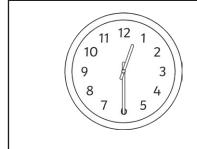


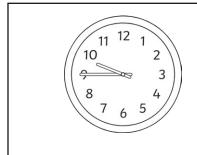


























### Telling the Time: O'Clock, Half Past, Quarter Past and Quarter To Answers



3 o'clock




half past 4



quarter past 2




half past 10



7 o'clock




quarter to 7



half past 12



quarter to 10



half past 3



quarter past 8



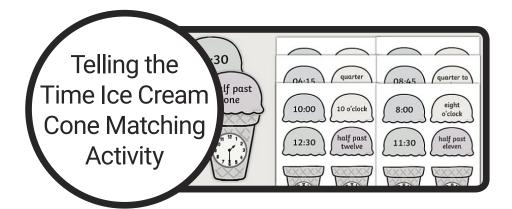
quarter to 9

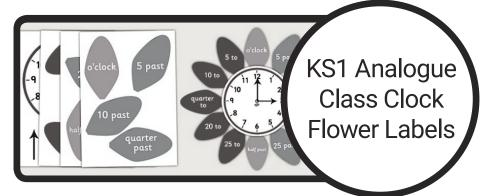


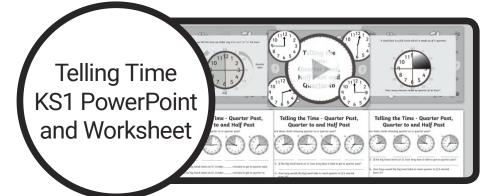
9 o'clock

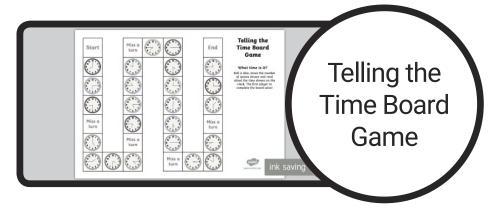


If you enjoyed this resource, why not try...









If you need us, just get in touch - contact twinklcares@twinkl.co.uk visit twinkl.com/parents

## More Discover and xplore

